



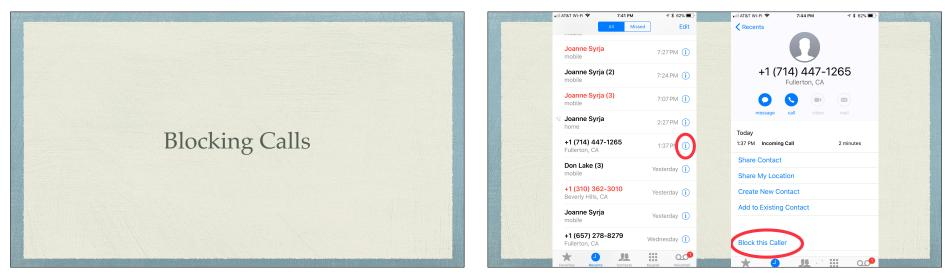


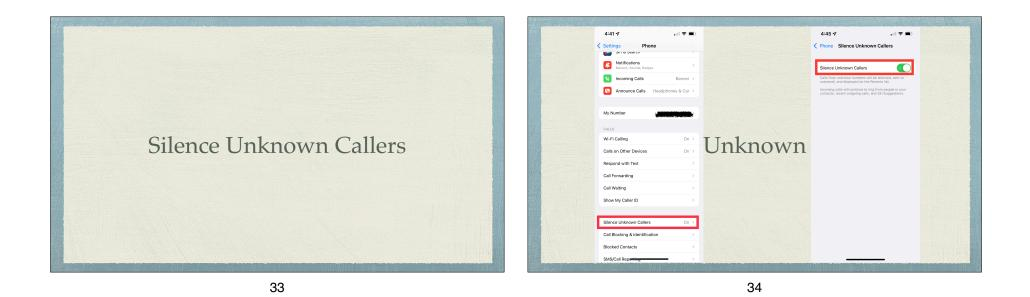




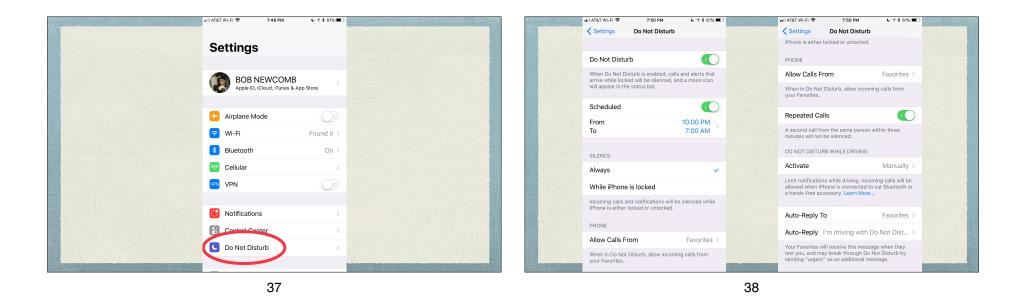
Setting up Handoff

- * Turn on Settings/General/Handoff on each device
- Make sure all devices are on the same network
- Make sure all devices are using the same Apple ID
- On the iPhone turn on all desired devices in Settings/ Phone/Calls on Other Devices
- On each of the "other" devices turn on Calls from iPhone in Settings/FaceTime

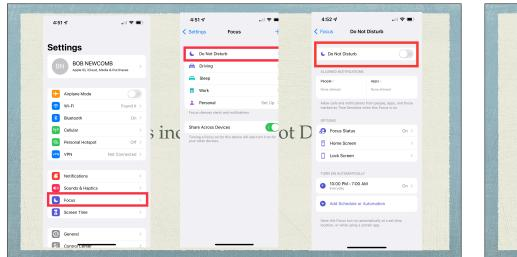


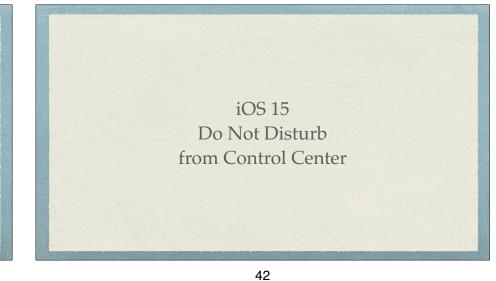


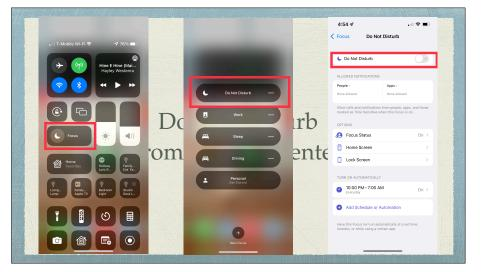
Do Not Disturb: On Until Tomorrow, 7:00 AM Podcasts Podcasts • -• Do Not Disturb Screen Mirroring Mirrorin ତ ୬ **O** • • Ľ \odot Ľ \odot



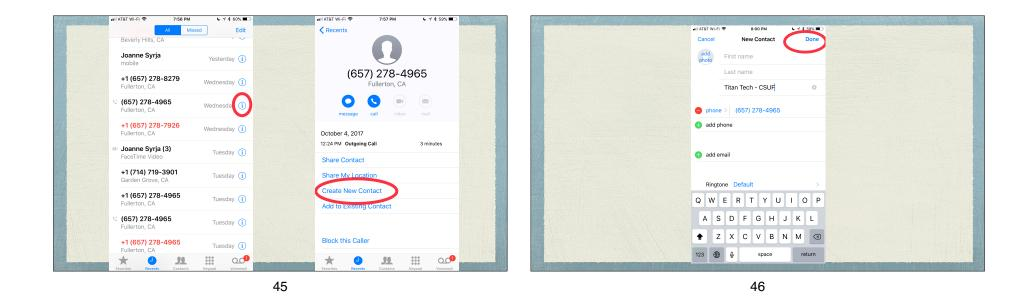








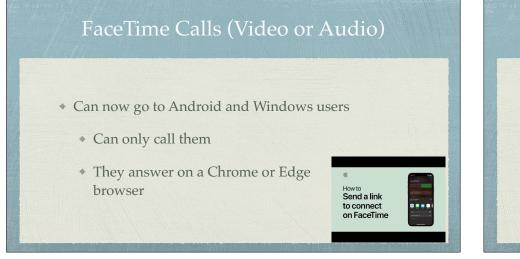






FaceTime Calls (Video or Audio)

- Individuals
- Groups
- Over the Internet not carrier voice network
- Audio clarity is better than a carrier call



49-1

FaceTime Calls (Video or Audio)

- Can now go to Android and Windows users
 - Can only call them
 - They answer on a Chrome or Edge browser



49-2

FaceTime Calls (Video or Audio)

- You go to FaceTime
 - Create a link
 - Text or email the link
 - * Join the FaceTime Link via audio or video
 - They respond and open the link in a browser
 - You let them join your FaceTime call

Facetime	
♦ Demos	
 Call from app - Video & Audio 	
 Call from Contacts - Video & Audio 	
 Call with a link to Non-Apple folks 	



Video.....

don't accept the call.